# Women At Risk of Unintended Pregnancy, 2010-2013

Rachel Linz, MPH
Epidemiologist
Oregon Reproductive Health Program

Oregon Public Health Association Annual Meeting
October 13, 2014

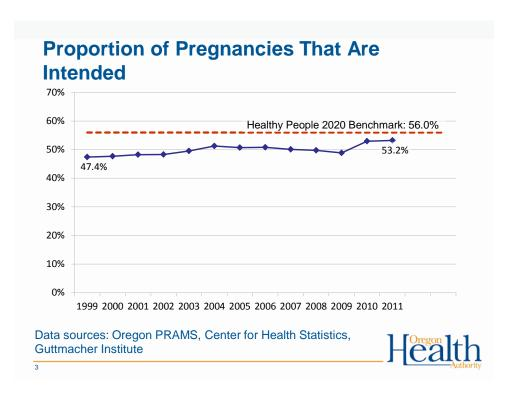


PUBLIC HEALTH DIVISION
Center for Prevention & Health Promotion

#### Family Planning As A Public Health Issue

- The average American woman who wants two children will spend 5 years pregnant, postpartum or trying to become pregnant, and 30 years trying to avoid pregnancy.
- Health consequences associated with unintended pregnancy:
  - Moms delay initiating prenatal care; less likely to breastfeed; increased risk of depression; increased risk of physical violence during pregnancy
  - Babies are more likely to be born with low birth weight; more likely to experience poor mental and physical health during childhood; lower educational attainment and more behavioral issues during teen years
- Students who have an unintended pregnancy (both male and female, high school and college) are less likely to graduate.

Health Authority

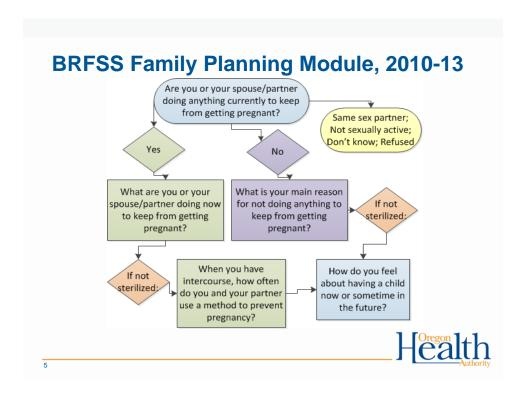


### "At Risk of Unintended Pregnancy"

#### Three criteria:

- 1. Has an intact uterus
  - Has not had a hysterectomy
- 2. Sexually active with a male partner
- 3. Not currently pregnant or seeking pregnancy





#### **BRFSS Family Planning Module, 2010-13**

- · Women at risk of unintended pregnancy, age 18-44:
  - Women who <u>are</u> doing something to prevent pregnancy
  - Women who <u>are not doing</u> something to prevent pregnancy
    - · Exclude same-sex partner
    - · Exclude currently abstinent
    - Exclude seeking pregnancy
    - · Exclude hysterectomy
  - Exclude if refused/didn't know any question
- Total sample size = 1,626

Health Authority

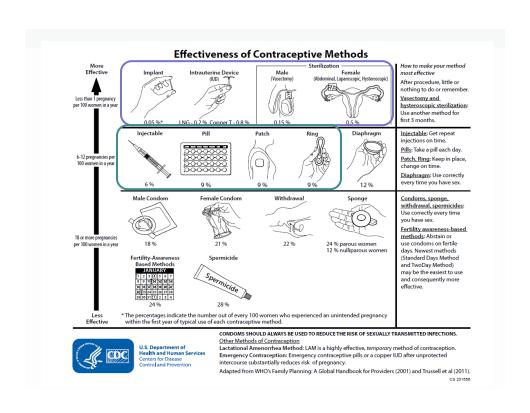
C

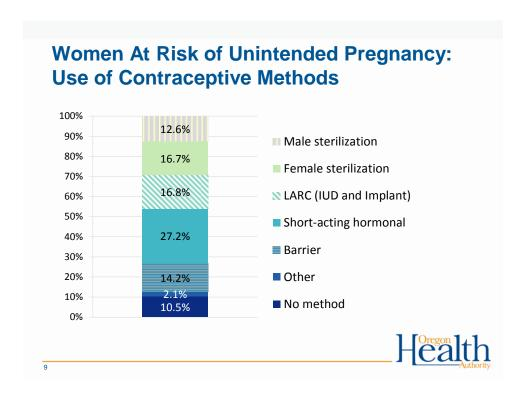
### BRFSS Family Planning Module, 2010-13 Women At Risk of Unintended Pregnancy

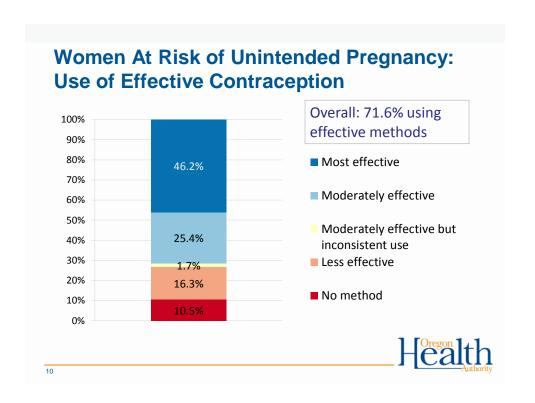
Total sample size	1,626
Characteristic	Weighted %
18-29 years of age	41.3%
30-44 years of age	58.6%
Hispanic	14.0%
Asian, non-Hispanic	2.8%
Black or African American, NH	1.0%
Amer. Indian or Alaska Native, NH	1.7%
White, non-Hispanic	77.0%
Any Disability	18.4%
< High School Diploma	11.3%



7

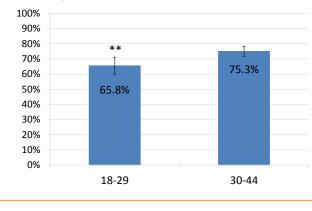






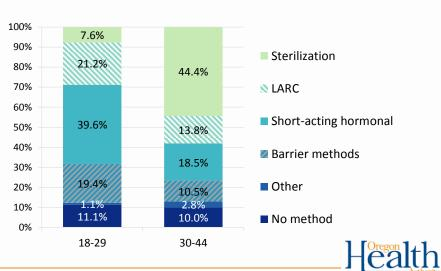
# Women At Risk of Unintended Pregnancy: Use of Effective Contraception, By Age

- 18-29 year olds: 65.8% (60.0-71.2%) using effective methods
- 30-44 year olds: 75.3% (71.8-78.4%) using effective methods
- X<sup>2</sup>=17.4, p=0.003





Women At Risk of Unintended Pregnancy: Use of Contraceptive Methods, By Age

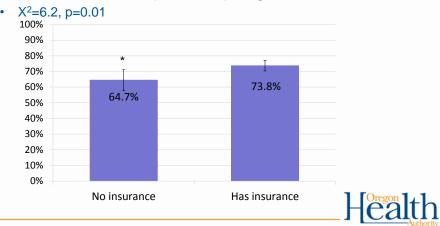


12

11

#### Women At Risk of Unintended Pregnancy: Use of Effective Contraception, By Insurance Coverage Status

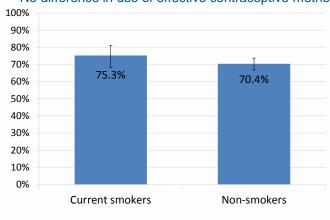
- No insurance: 64.7% (57.7-71.1%) using effective methods
- Has insurance: 73.8% (70.4-77.0%) using effective methods



13

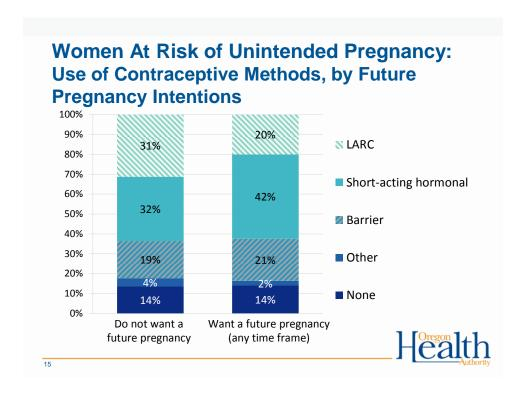
## Women At Risk of Unintended Pregnancy: Use of Effective Contraception, by Smoking Status


- 21% of women at risk of unintended pregnancy are current smokers
- No difference in use of effective contraceptive methods



14

Health





#### **Next Steps:**

- Coordinated Care Organization incentive metric in 2015
  - Technical Advisory Workgroup setting specifications for administrative claims and clinical data
- National efforts
  - CDC/OPA metrics seeking endorsement from NCQA
  - CMCS Maternal and Infant Health Initiative
- Oregon BRFSS 2014-15:
  - Switch from "are you doing anything <u>currently</u> to prevent pregnancy" to "did you do anything <u>the last time you had sex to</u> prevent pregnancy?"
  - New reasons for non-use

Health

17

### Thank you! Questions?



#### Rachel Linz, MPH

Rachel.S.Linz@state.or.us

http://healthoregon.org/rh http://ccare.oregon.gov

£

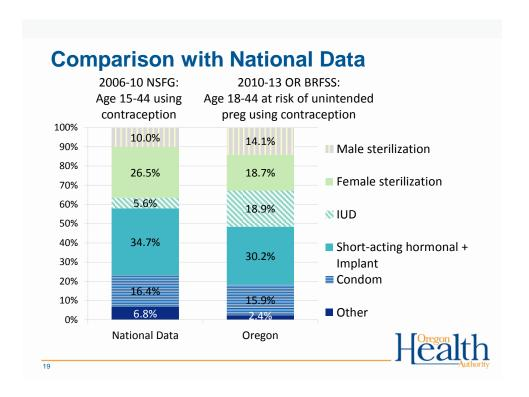
http://facebook.com/OregonCCare

Acknowledgments: Connie Clark Helene Rimberg

Kathy Pickle Clyde Dent

Health

18



#### **Women At Risk of Unintended Pregnancy: Use of Effective Contraception, by Disability Status** "Are you limited in any way in any activities because of physical, mental, or emotional disabilities?" 18.6% of women at risk of unintended pregnancy have a self-identified disability. **No difference** in use of effective contraceptive methods. 100% 90% 80% 70% 76.1% 70.4% 60% 50% 40% 30% 20% 10% 0% Disability No disability Health 20

